

Project Title

Lighten Emergency Department (ED) Safekeep Stockpile

Project Lead and Members

Project lead: Norman Ng

Project members: Desmond Koh, Khairil Danish, Siti Nora ishah Md Suhairi, Lye Siew Lin

Organisation(s) Involved

Ng Teng Fong General Hospital, Jurong Community Hospital

Healthcare Family Group(s) Involved in this Project

Healthcare Administration

Project Period

Start date: May 2020

Completed date: Jul 2020

Aims

To reduce the number of safekeeping bags held, and time taken for ED PSA to search for these bags by at least 50% from May 2020 levels.

Background

See poster appended / below

Methods

See poster appended / below

Results

See poster appended / below



Lessons Learnt

A willing spirit to kickstart difficult conversations, and adopting a team lens to challenges is key to a good project.

Conclusion

See poster appended / below

Project Category

Care & Process Redesign, Quality Improvement, Workflow Redesign, Job Effectiveness

Keywords

Patient Belongings, Safekeep

Name and Email of Project Contact Person(s)

Name: Norman Ng

Email: Norman_Ng_Chee_Keong@nuhs.edu.sg

LIGHTEN ED **SAFEKEEP STOCKPILE**

MEMBERS: DESMOND KOH, KHAIRIL DANISH, SITI NORAISHAH MD SUHAIRI, LYE SIEW LIN

Define Problem, Set Aim

Problem/Opportunity for Improvement

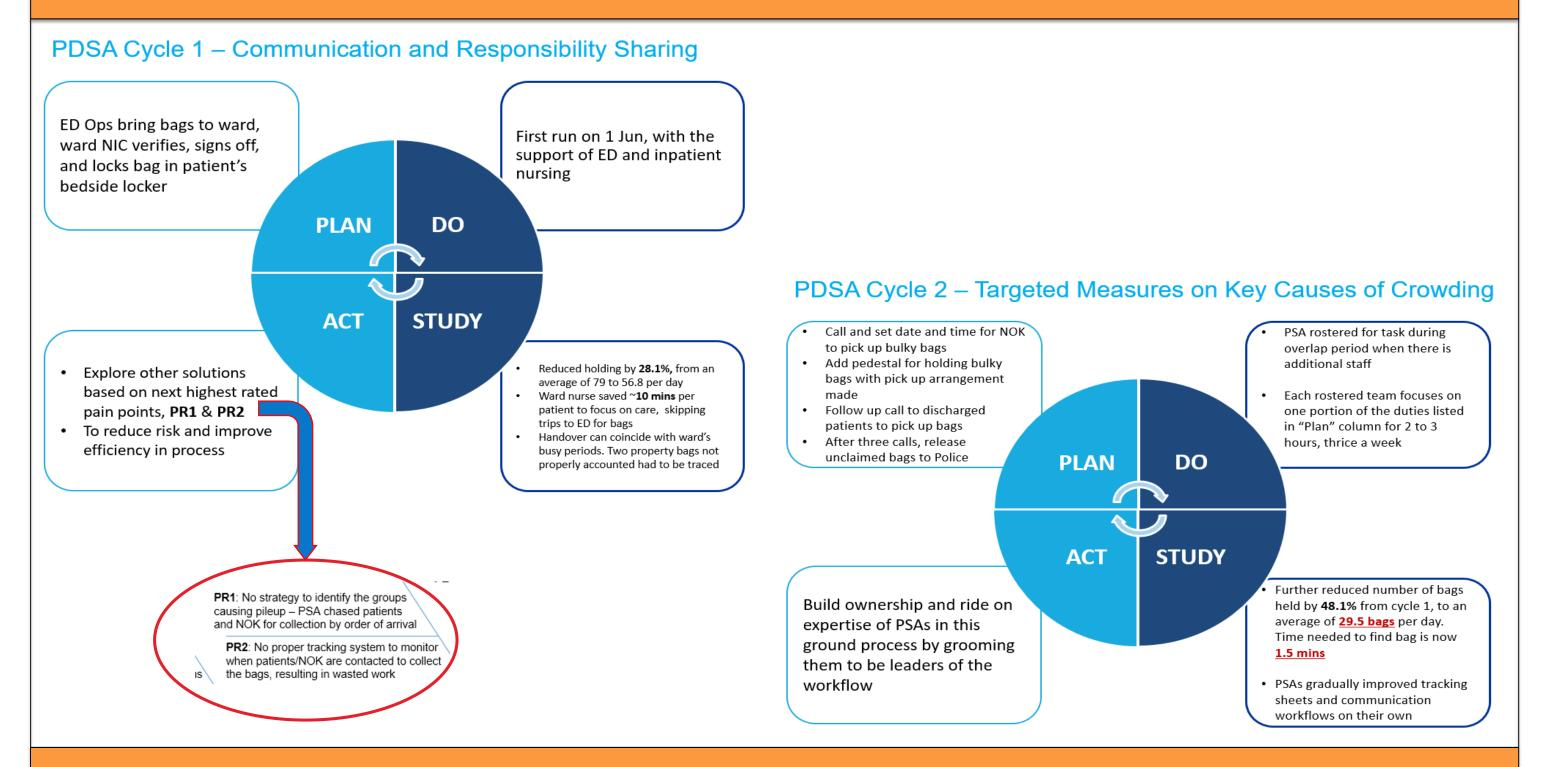
- COVID-19 visitation restrictions prevented Next-of-Kin (NOK) from holding onto valuables (eg NRIC, watches, etc) of less-well patients
- As valuables are kept in ED safe, the safe became overfilled. Some belongings were squashed and there were inefficiencies in depositing and retrieving



[Restricted, Non-sensitive] SAFETY QUALITY PATIENT EXPERIENCE

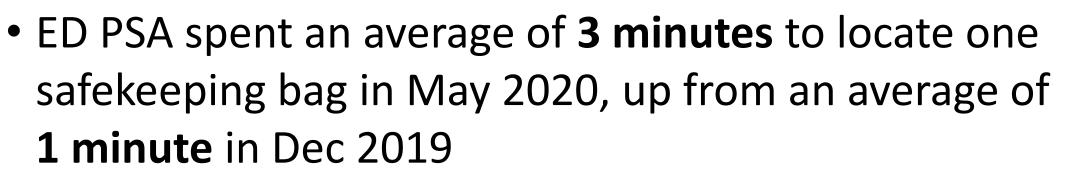
PRODUCTIVITY COST





bags

• The number of safekeeping bags held by ED tripled from an average of **25 per day** in Dec 2019 to **79 per day** in May 2020



Aim

To reduce the number of safekeeping bags held, and time taken for ED PSA to search for these bags by at least 50% from May 2020 levels.

Establish Measures

Pre-Intervention Baseline

Average Number of Safekeep Bags Held/Day Over Rolling 2-Week Period

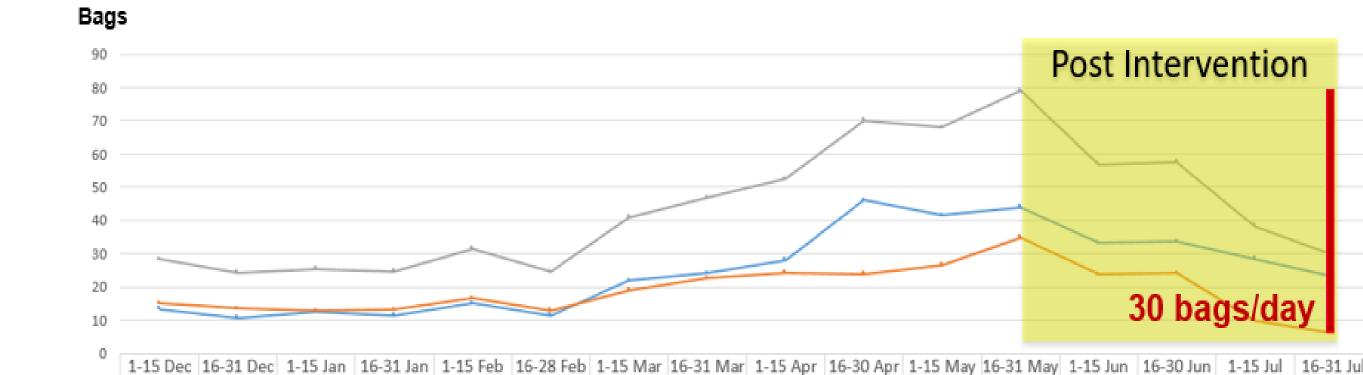
Bags Pre-Covid –

⁸⁰ 25 bags/day

Test & Implement Changes

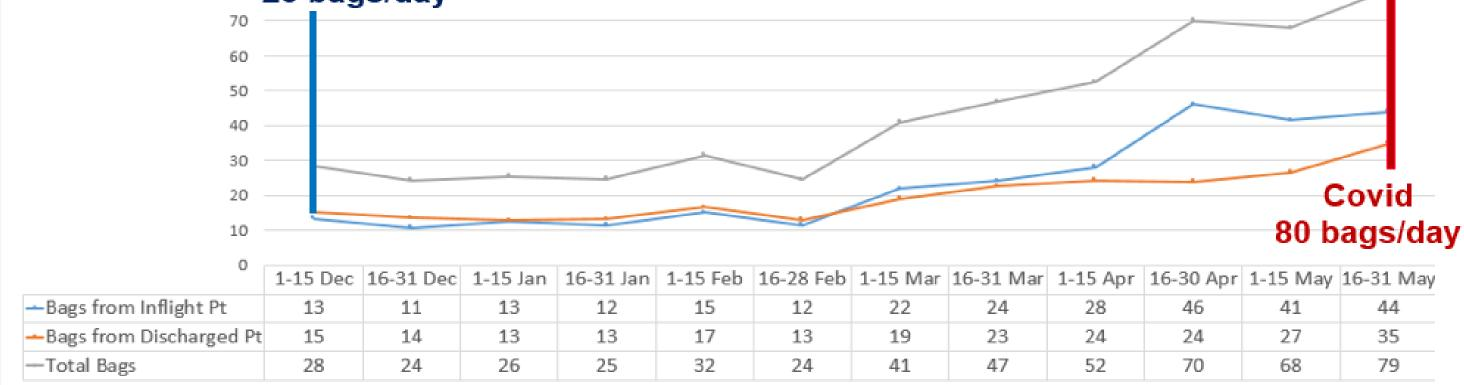
Post-Intervention Outcomes

Average Number of Safekeep Bags Held/Day Over Rolling 2-Weeks Period



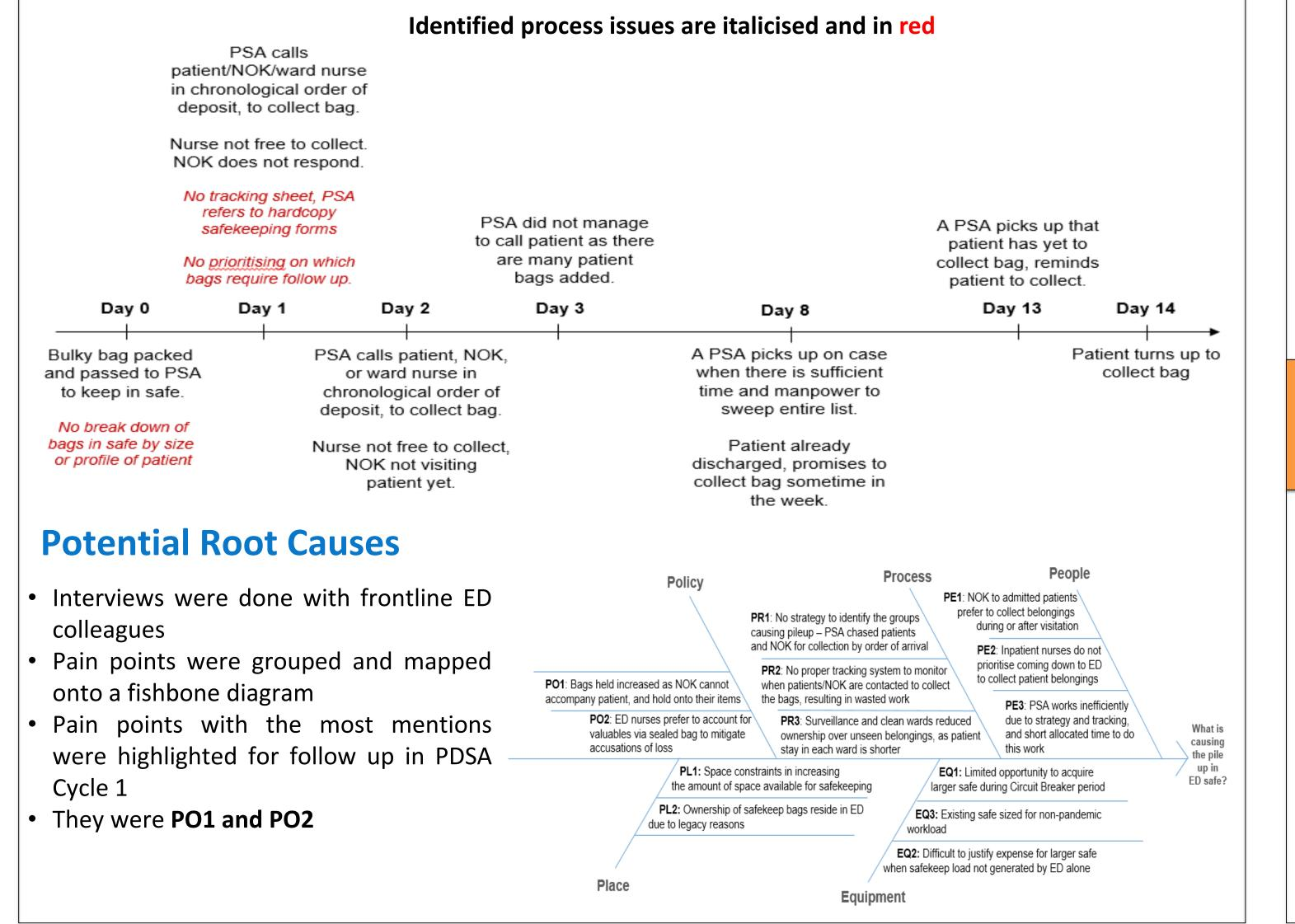
0	1-15 Dec	16-31 Dec	1-15 Jan	16-31 Jan	1-15 Feb	16-28 Feb	1-15 Mar	16-31 Mar	1-15 Apr	16-30 Apr	1-15 May	16-31 May	1-15 Jun	16-30 Jun	1-15 Jul	16-31 Jul
 Bags from Inflight Pt 	13	11	13	12	15	12	22	24	28	46	41	44	33	34	28	23
 Bags from Discharged Pt 	15	14	13	13	17	13	19	23	24	24	27	35	24	24	10	6
Total Bags	28	24	26	25	32	24	41	47	52	70	68	79	57	58	38	29

No. of bags held reduced by 28.1% after PDSA cycle 1 to 56.8 bags/day, and another 48.1% after PDSA cycle 2 to ~30 bags/day



Analyse Problem

Pre-Intervention Process Flow



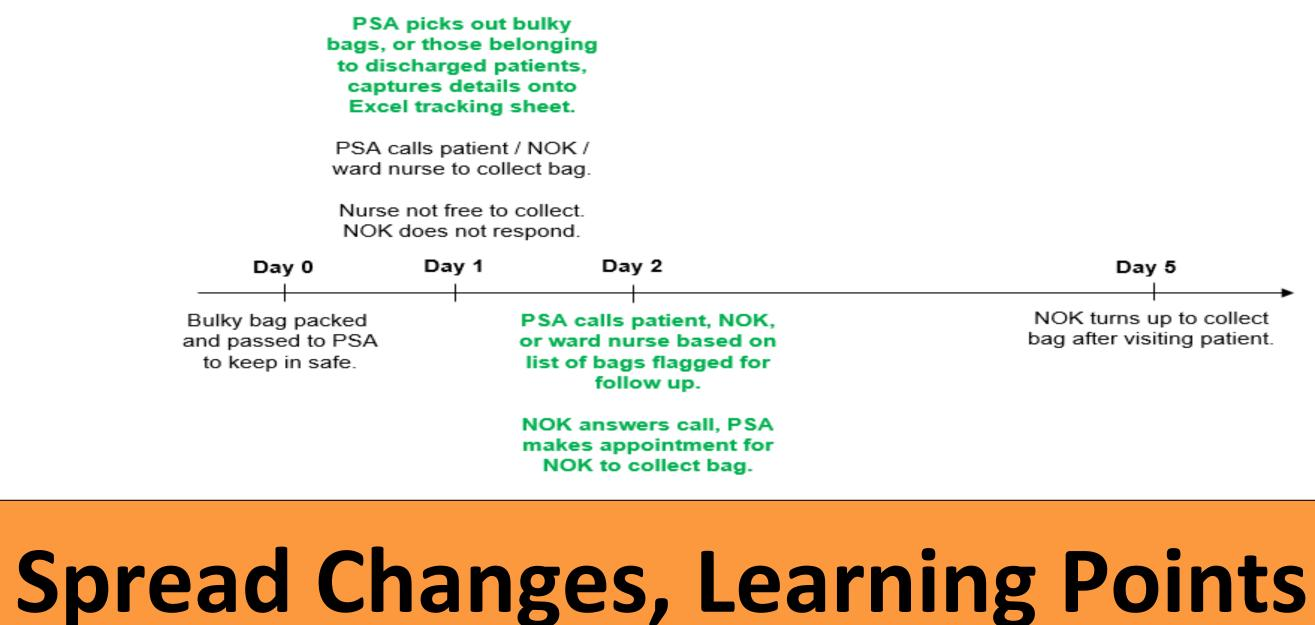


Bag retrieval times reduced to ~1.5 mins by **Jul 2020**

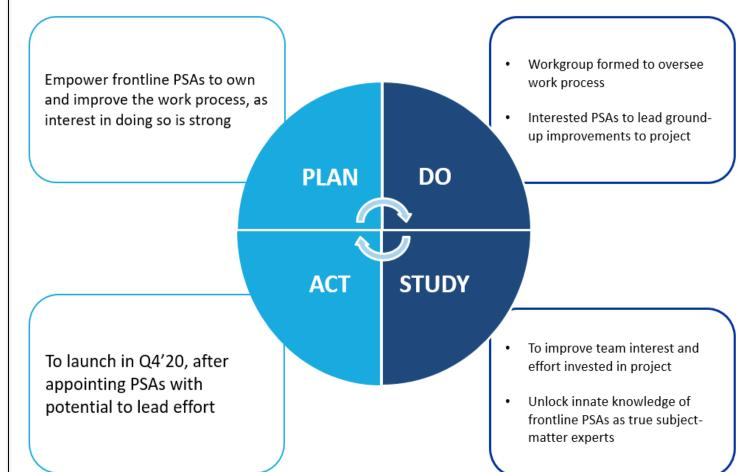


Post-Intervention Process Flow

Processes that have been improved are bolded in green



Going Forward: PDSA Cycle 3 – Empowerment and Ownership



Learning Points

- A willing spirit to kickstart difficult conversations, and adopting a team lens to challenges is key to a good project
- Together with our ED nursing and inpatient nursing team, ED ops is able to resolve this long-standing issues! Many thanks to their championing efforts and empathetic attitudes!
- Communication and teamwork enabled the continued success of the project
- The team refined processes and explanations through repeated execution. Those familiar with the duties took ownership, guiding others performing the work for the first time

Sustainability

• This work process affects PSAs substantially. As such, there is strong interest in the set up of a team to supervise and improve this piece of work. The team subsequently handed over the coordination of this piece of work to frontline PSA Team Leaders for further improvements

